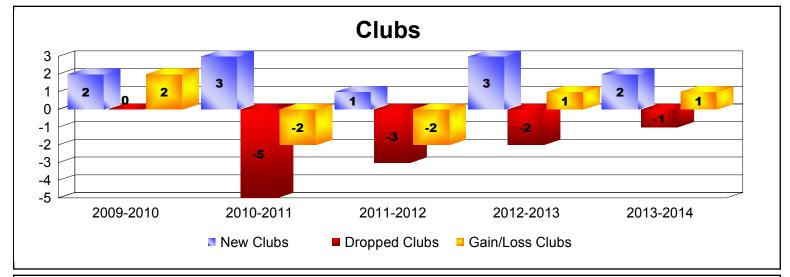
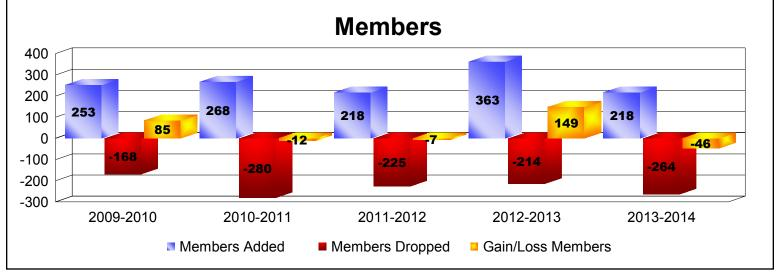
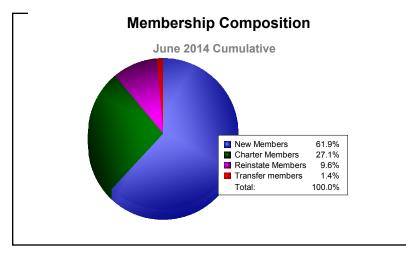
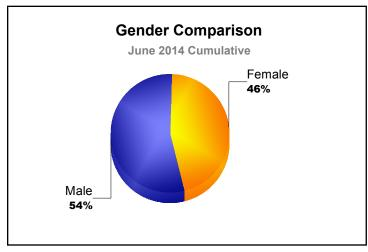
District H 4 As of June 2014 Cumulative

Year	New Clubs	Dropped Clubs	Gain/ Loss Clubs	New Members	Charter Members	Reinstate Members	Transfer Members	Total Member Added	Total Members Dropped	Gain/ Loss Members
2009-2010	2	0	2	165	45	41	2	253	-168	85
2010-2011	3	-5	-2	143	72	50	3	268	-280	-12
2011-2012	1	-3	-2	140	23	51	4	218	-225	-7
2012-2013	3	-2	1	247	90	22	4	363	-214	149
2013-2014	2	-1	1	135	59	21	3	218	-264	-46
Average	2	-2	0	166	58	37	3	264	-230	34









MBR0065 Page 1 of 1 9/2/2014 12:29:10PM